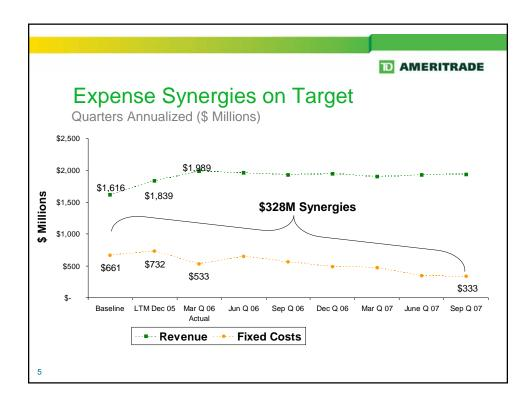
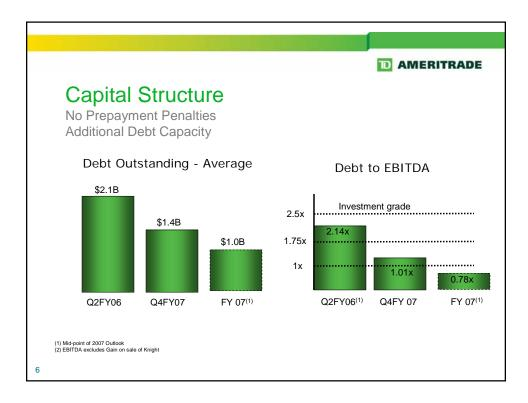


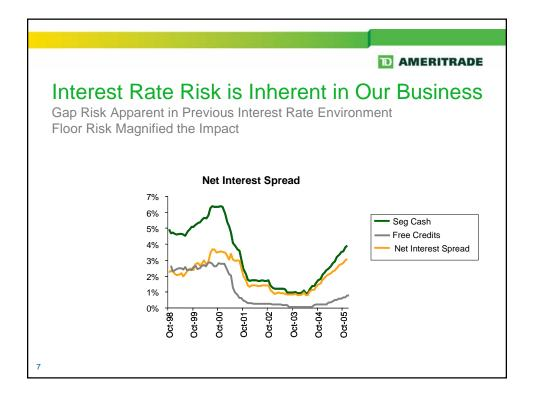


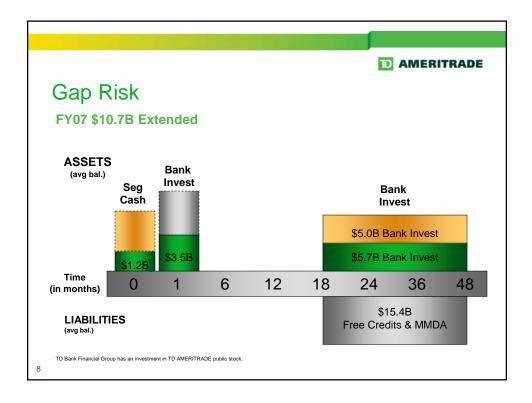


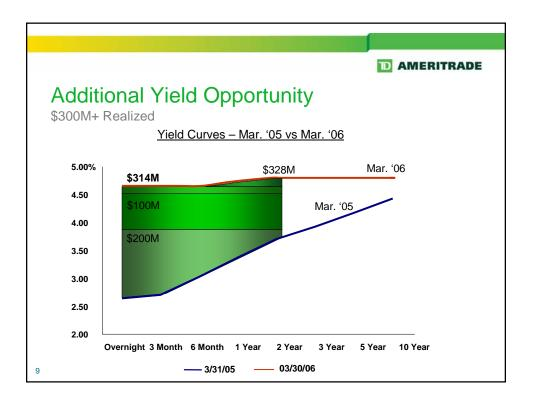
						_				
						TD	AI	MERI	rR/	ADE
Revenue Opportuni 64% Ahead of Original Goal	tie	es								
	N	LTM 1ar '05 aseline ⁽¹⁾		evenue)p Goal ⁽²⁾		Mar Q Avg	Ad	djusted Mar ⁽³⁾		idpoint FY07
Investable Assets (\$B)	\$	22.7	\$	24.7	\$	24.2		27.2	\$	28.
Spread Net Interest and MMDA - annualized (\$M)	\$	2.84% 645	\$	3.43% 845	\$	3.61% 875	\$	3.70% 1.008	\$	3.78 1.06
Annualized Increase Net Rev. from Investable Assets (\$M) Balance Adjustment (\$M) ⁽⁴⁾	Ψ	010	Ψ	010	Ψ	010	\$	363 49	\$	41
Annualized Revenue Opportunity (\$M)			\$	200	\$	230	\$	314	\$	32
% Improvement from Rev. Opp. Goal								57%		64
Investable Assets (\$B)	\$	22.7	\$	24.7	\$	24.2	\$	27.2	\$	28.
Money Market Funds (\$B)		13.0		11.0		12.6		15.1		15.
		35.7	¢	35.7	\$	36.8	¢	42.3	¢	43.







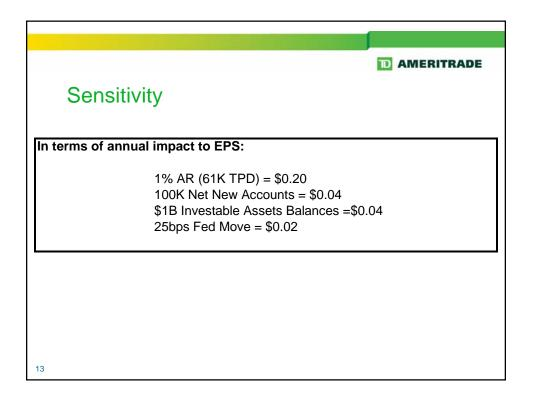




Equipolation	of Exte	ncion S	tratoqu	
Foundation			lialegy	
Capital Efficient				
Accelerated Timelii	ne			
	TD /	AMTD		
	Broke	r-Dealer	TD I	<u>Bank</u>
• · · · • · · · ·		Regulatory		Regulatory
Capital Efficient:	Allowable?	Capital	Allowable?	Capital
2-year Treasury	Yes	Significant	Yes	0.0%
Mortgage Backed	No	N/A	Yes	0.0%
Income Statement				
Volatility:	Mark-to-Ma	rket through P&L	No P&L Ma	rk-to-M through OCI
Client Experience				
Insurance	SIPC		FDIC	
Cash Management	Limited		Ability to exp	and
Services				
Extension Timeline	N/A		Current	\$ 5.7B
	1 1// 1		FY07	\$10.7B



Recent (olowin				
	Actual	2 Midpoint Outlook	Change	Next 6 Quarters	Q2 Actua –Over Outlook
New Accounts	140K	96K	46% 0	106K/Q	
Net New Accounts	79K	8K	888% 🕜	16K/Q	63K/Q
Qualified Accounts ⁽¹⁾	3,293K	3,240K	53K O	13K/Q	
Investable Assets	\$24.3B	\$23.2B	\$1.1B O	\$0.7B/Q	\$0.4B/Q
Yield	3.70% ⁽²⁾	3.57%	13 bps በ	3.78%	
Trades/TPD	15.8M/ 254K	13.4M/ 216K	18%	14.7M/Q 230K	24K/Day



Earnings Power Sensitivity	
	Annualized EPS
Sep Q '07 Outlook Midpoint, Annualized	\$1.16 ⁽¹⁾
Yield, May 10 th 25bps Increase	0.02
Net New Accounts, 378K Additional (63K x 6Q's)	0.15
Investable Assets, \$2.4B Additional (\$0.4B x 6Q's)	0.10
Trades Per Day, Same Activity Rate as Mar Q, 24K TPD	0.08
Estimated EPS with all Sensitivity Items	\$1.51

